

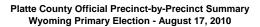


United States Representative												
<u>Republican</u>						<u>Democratic</u>						
Cynthia M. Lummis	Evan Liam Slafter	Write-Ins	Under Votes	Over Votes		David Wendt	Write-Ins	Under Votes	Over Votes			
183	32	1	6	0		39	0	5	0			
177	30	2	14	0		34	0	5	0			
277	59	1	9	0		59	0	7	0			
156	48	0	18	1		43	1	17	0			
372	63	0	9	0		66	0	5	0			
245	62	0	17	0		147	1	27	0			
25	6	0	2	0		11	0	0	0			
78	18	0	5	0		30	0	2	0			
64	14	0	3	1		10	0	4	0			
46	6	0	2	0		8	0	1	0			
83	15	0	3	0		10	0	1	0			
133	21	2	4	0		9	0	3	0			
238	31	0	6	0		26	0	3	0			
2,077	405	6	98	2		492	2	80	0			

Platte County Official Precinct-by-Precinct Summary Wyoming Primary Election - August 17, 2010

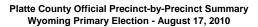


	Governor												
<u>Republican</u>													
Alan Kousoulos	Matt Mead	Rita Meyer	Ron Micheli	John H. Self	Colin Simpson	Tom A Ubben	Write-Ins	Under Votes	Over Votes				
0	53	83	66	0	17	2	1	0	0				
0	52	90	52	0	27	0	0	2	0				
1	99	132	82	2	28	0	0	2	0				
0	70	72	54	0	20	3	0	4	0				
2	131	130	141	0	37	2	0	1	0				
1	117	98	60	1	36	4	0	7	0				
0	8	12	7	0	2	0	4	0	0				
0	43	26	22	0	7	1	0	1	1				
0	30	15	33	0	3	0	0	1	0				
0	10	15	27	0	2	0	0	0	0				
0	27	36	31	0	5	1	0	1	0				
0	46	34	66	0	11	0	0	3	0				
2	91	82	84	2	14	0	0	0	0				
6	777	825	725	5	209	13	5	22	1				






	Governor													
	<u>Democratic</u>													
Pete Gosar	Al Hamburg	Leslie Petersen	Rex Wilde	Chris L. Zachary	Write-Ins	Under Votes	Over Votes							
8	4	22	1	6	0	3	0							
10	3	18	4	2	0	2	0							
8	2	39	6	3	2	5	1							
14	1	28	2	3	2	11	0							
18	6	29	3	8	0	7	0							
54	14	69	10	13	1	14	0							
3	1	4	2	1	0	0	0							
12	3	11	3	2	0	1	0							
1	0	10	0	2	0	1	0							
4	0	3	0	2	0	0	0							
5	1	4	0	0	0	1	0							
5	1	5	0	0	0	1	0							
7	3	15	0	1	0	3	0							
149	39	257	31	43	5	49	1							



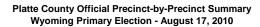


	Secretary of State												
<u>Republican</u>					<u>Democratic</u>								
Max Maxfield	Write-Ins	Under Votes	Over Votes		Andrew Simons	Write-Ins	Under Votes	Over Votes					
200	2	20	0		38	1	5	0					
203	1	19	0		33	0	6	0					
314	0	32	0		57	0	9	0					
192	2	29	0		43	1	17	0					
391	1	52	0		68	0	3	0					
293	0	31	0		151	0	24	0					
26	0	7	0		10	0	1	0					
85	0	16	0		28	0	4	0					
71	0	11	0		12	0	2	0					
50	1	3	0		8	0	1	0					
89	0	12	0		9	0	2	0					
145	0	15	0		9	0	3	0					
246	1	28	0		27	0	2	0					
2.305	8	275	0		493	2	79	0					





	State Auditor													
		Republican			<u>Democratic</u>									
Bruce Brown	Cynthia Cloud	Write-Ins	Under Votes	Over Votes		Write-Ins	Under Votes	Over Votes						
117	89	0	16	0		2	42	0						
116	91	0	16	0		0	39	0						
173	150	0	23	0		1	65	0						
94	108	0	21	0		1	60	0						
216	186	0	42	0		0	71	0						
162	138	0	24	0		3	172	0						
14	14	0	5	0		0	11	0						
42	46	0	13	0		0	32	0						
39	33	0	10	0		0	14	0						
34	16	0	4	0		0	9	0						
40	54	0	7	0		1	10	0						
74	71	0	15	0		1	11	0						
132	118	0	25	0		1	28	0						
1.253	1,114	0	221	0		10	564	0						






			State Treas	urer					
	Repul	<u>blican</u>			<u>Democratic</u>				
Joe Meyer	Write-Ins	Under Votes	Over Votes		Write-Ins	Under Votes	Over Votes		
198	0	24	0		2	42	0		
207	2	14	0		0	39	0		
314	1	31	0		0	66	0		
192	1	30	0		0	61	0		
383	2	59	0		0	71	0		
288	1	35	0		3	172	0		
26	0	7	0		0	11	0		
89	0	12	0		0	32	0		
72	0	10	0		0	14	0		
51	0	3	0		0	9	0		
87	0	14	0		1	10	0		
143	1	16	0		0	12	0		
244	0	31	0		1	28	0		
2.294	8	286	0		7	567	0		

Platte County Official Precinct-by-Precinct Summary Wyoming Primary Election - August 17, 2010




	State Superintendent of Public Instruction												
Republican									Demo	cratic			
Ted Adams	Trent Blankenship	Cindy Hill	Jim McBride	Write-Ins	Under Votes	Over Votes		Mike Massie	Write-Ins	Under Votes	Over Votes		
26	19	117	51	1	8	0		38	0	6	0		
25	8	114	62	0	14	0		32	0	7	0		
38	31	192	72	0	13	0		57	1	8	0		
27	23	104	54	0	15	0		42	3	16	0		
35	40	246	94	1	28	0		69	0	2	0		
30	31	153	89	3	18	0		148	2	25	0		
4	4	12	9	1	3	0		11	0	0	0		
3	20	40	29	0	9	0		27	0	5	0		
4	11	40	19	0	8	0		12	0	2	0		
2	4	36	10	0	2	0		9	0	0	0		
13	13	49	18	0	8	0		9	0	2	0		
8	12	101	30	0	9	0		12	0	0	0		
34	13	163	49	0	16	0		26	0	3	0		
249	229	1,367	586	6	151	0		492	6	76	0		





	Senate District 3												
		Republican		<u>Democratic</u>									
Curt Meier	Cheri E. Steinmetz	Write-Ins	Under Votes	Over Votes		Write-Ins	Under Votes	Over Votes					
-	-	-	-	-		-	-	-					
-	-	-	-	-		-	-	-					
-	-	-	-	-		-	-	-					
-	-	-	-	-		-	-	-					
262	163	0	19	0		0	71	0					
163	150	0	11	0		2	173	0					
15	16	0	2	0		0	11	0					
-	-	-	-	-		-	-	-					
46	27	0	9	0		0	14	0					
32	17	0	5	0		0	9	0					
-	-	-	-	-		-	-	-					
-	-	-	-	-		-	-	-					
-	-	-	-	-		-	-	-					
518	373	0	46	0		2	278	0					





	House District 3												
	Repul	olican			Democratic								
Frank Peasley	Write-Ins	Under Votes	Over Votes		Write-Ins	Under Votes	Over Votes						
192	3	27	0		2	42	0						
200	2	21	0		0	39	0						
306	1	39	0		0	66	0						
196	1	26	0		1	60	0						
-	-	-	-		-	-	-						
-	-	-	-		-	-	-						
-	-	-	-		-	-	-						
82	1	18	0		0	32	0						
-	-	-	-		-	-	-						
-	-	-	-		-	-	-						
88	0	13	0		1	10	0						
147	0	13	0		0	12	0						
234	1	40	0		0	29	0						
1,445	9	197	0		4	290	0						





House District 5												
	Repu	<u>blican</u>			Democratic							
Matt Teeters	Write-Ins	Under Votes	Over Votes		Write-Ins	Under Votes	Over Votes					
-	-	-	-		-	-	-					
-	-	-	-		-	-	-					
-	-	-	-		-	-	-					
-	-	-	-		-	-	-					
370	5	69	0		0	71	0					
285	4	35	0		2	173	0					
24	0	9	0		0	11	0					
-	-	-	-		-	-	-					
63	1	18	0		0	14	0					
52	0	2	0		0	9	0					
-	-	-	-		-	-	-					
-	-	-	-		-	-	-					
-	-	-	-		-	-	-					
794	10	133	0		2	278	0					